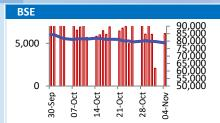
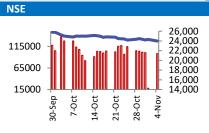


05th November, 2024



79713
79713
78233
78782
-942
7665
6144



Open	24316
High	24317
Low	23816
Close	23995
Change	-309
Volume(Lacs)	34413
Turnover(Rs.in Cr)	98172

41795			
T1/JJ	42052	(258)	-0.6%
41994	41956	38	0.1%
18180	18240	(60)	-0.3%
8184	8177	7	0.1%
38475	38054	421	1.1%
20690	20568	122	0.6%
24103	24093	11	0.0%
3560	3572	(12)	-0.3%
2578	2589	(11)	-0.4%
23033	22965	68	0.3%
3346	3310	36	1.1%
	38475 20690 24103 3560 2578 23033	18180 18240 8184 8177 38475 38054 20690 20568 24103 24093 3560 3572 2578 2589 23033 22965	18180 18240 (60) 8184 8177 7 38475 38054 421 20690 20568 122 24103 24093 11 3560 3572 (12) 2578 2589 (11) 23033 22965 68

Commodity Prices	Current	Previous	Pt. Chg	Var(%)
Copper (\$/MT)	9697	9571	126.0	1.3%
Alumin (\$/MT)	2620	2600	20.0	0.8%
Zinc (\$/MT)	3036	3070	(34.0)	-1.1%
Brent Crude (\$/bbl)	75.1	75.1	0.0	0.0%
Gold (\$/Ounce)	2727	2737	(10.1)	-0.4%
Silver (\$/Ounce)	32.4	32.5	(0.1)	-0.3%
Light Crude (\$/bbl)	71.5	71.5	0.0	0.0%
N G (\$/mmbtu)	2.8	2.8	0.0	0.1%
Sugar (\$/MT)	567.4	569.8	(2.4)	-0.4%
Rubber (Rs./kg)	178.0	181.0	(3.0)	-1.7%
Baltic Dry Index	1374	1378	(4.0)	-0.3%

Currency Exchange Rate	Current	Previous	Var(%)
Rs./\$ rate	84.12	84.09	0.04%
Rs./ Euro	91.65	91.39	0.29%
Rs./Chinese Yuan	11.84	11.84	-0.04%
Yen /\$ rate	152.23	152.13	0.07%
\$ US/Euro	1.09	1.09	-0.01%

Dollar Index	Current	Previous	Var(%)
Dollar Index	105.26	105.28	-0.02%

Support/ Resistance Levels for Today							
Nifty Bank Nifty Fut							
Support 1	23900	51240					
Support 2	23840	51000					
Resistance	24070	51740					

Securities in Ban For Trade	
NIL	

Market Review

US: US stocks closed slightly lower after a choppy session on Monday, as investors prepared for a crucial week in which Americans will elect a new president and the Federal Reserve will announce its policy statement.

Asia: Most markets in Asia–Pacific were trading lower in early trade on Tuesday, due to caution before US elections, scheduled for later today.

India: Indian markets declined on November 4 due to sustained foreign investor selling and weaker-than-expected September quarter earnings. Market is expected to open on a flattish note and likely to witness range bound move during the day.

Global Economy: The US economy has witnessed a slight improvement as the latest data on Factory Orders shows a less-than-anticipated decrease. The actual decline of 0.5% compares favorably to the forecasted figure. Economists had predicted a drop of 0.4%, indicating a more significant contraction in the manufacturing sector. However, the actual data shows a modest recovery, suggesting that the situation may not be as dire as initially thought.

China's services activity expanded at the fastest pace in three months in October, helped by early signs that Beijing's big stimulus push was helping improve business conditions. The Caixin/S&P Global services purchasing managers' index (PMI) grew to 52 in October from 50.3 in the previous month. The 50-mark separates expansion from contraction on a monthly basis.

Commodities: Oil prices eased slightly on Tuesday as markets braced for uncertainties from the U.S. presidential election, after rising more than 2% in the past session as OPEC+ delayed plans to hike production in December and eased supply concerns.

Gold was little changed on Tuesday as investors refrained from taking big bets ahead of the U.S. presidential election, with the Federal Reserve policy meeting due later this week also in focus

Currency: The dollar started Tuesday on the defensive as traders squared positions on the day of the U.S. presidential election, after recent polls dented some of the market bets on a victory for Republican Donald Trump.



FII Derivative Transactions (Rs. Cr)											
Contracts	Purc	hase	Se	II	Net	Open Inte	rest (OI)	OI (Previo	ous day)	Chai	nge
	Contract	Value	Contract	Value	Value	Contract	Value	Contract	Value	Contract	Value
Index Future	59948	3843	69228	4424	(581)	304249	20539	276183	18924	28066	1615
Index Option	22595669	1449948	22640742	1451799	(1851)	6536628	423050	5340364	352417	1196264	70633
Stock Future	369138	24285	394457	25703	(1418)	4925599	324510	4902912	326973	22687	(2463)
Stock Option	600348	41120	624523	42722	(1602)	354489	23606	193556	13151	160933	10455
Total	23625103	1519196	23728950	1524648	(5452)	12120965	791705	10713015	711465	1407950	80240

FII All Activity-BBG (Rs Cr)	Buy	Sell	Net
25-Oct-24	15578	18606	(3027)
28-Oct-24	14100	16209	(2109)
29-Oct-24	15839	16732	(893)
30-Oct-24	17724	19922	(2198)
31-Oct-24	20898	25242	(4344)
Month to date- Oct	326426	418360	(91934)
FII (Prov.) (Rs Cr)	Buy	Sell	Net
29-Oct-24	15509	16057	(549)
30-Oct-24	14909	19522	(4614)
31-Oct-24	16633	22447	(5813)
1-Nov-24	69	281	(212)
4-Nov-24	13786	18116	(4330)
Month to date-Nov	13855	18397	(4542)
DII (Prov.) (Rs. Cr)	Buy	Sell	Net
29-Oct-24	12824	12094	730
30-Oct-24	13594	9076	4518
31-Oct-24	13000	9486	3515
1-Nov-24	50	427	(377)
4-Nov-24	12450	9514	2936
Month to date-Nov	12500	9941	2559
FII Debt - BBG (Rs. Cr)	Buy	Sell	Net
25-Oct-24	2041	591	1450
28-Oct-24	1271	2774	(1504)
29-Oct-24	3599	2254	1345
30-Oct-24	2409	2304	105
31-Oct-24	4571	1411	3160
Month to date- Oct	52603	55323	(2721)

Market Breadth	BSE		N:	SE
	No. %		No.	%
Advance	1324	32%	669	23%
Decline	2756	66%	2156	75%
Unchanged	119	3%	51	2%

Market Turnover	4-Nov	1-Nov	Var (%)
BSE Cash	6144	2073	196%
NSE Cash	98172	18225	439%
NSE Futures	127421	17023	649%
NSE Options	19341814	1937948	898%
Total (Rs.Cr)	19573551	1975270	891%

Volatility Index	dex 4-Nov 1-Nov		
Volatility Index	16.69	15.90	
Index DE TTM	4 Nov	Vr. High	Vr. Low

Index PE - TTM	4-Nov	Yr. High	Yr. Low
Sensex	22.9	26.0	21.8
Nifty	22.4	28.8	20.8

Corporate News

Bandhan Financial Services acquires global IT company Genisys BFSL, the promoter of Bandhan Bank, has acquired global information technology and business process services provider Genisys group of companies, which has its origin in London. BFSL has ventured into the IT sector by acquiring Genisys group of companies for nearly Rs 100 cr. This strategic move aims to leverage technology for business solutions and enhance shareholder value. Genisys, specializing in Al-enabled solutions for various sectors, will operate under BFSL with expanded capabilities. (ET)

JSW MG Motor forms strategic partnership with HSBC India

JSW MG Motor India on Mon said it has formed a strategic partnership with HSBC India, which will provide access to comprehensive and tailor-made financing solutions at competitive terms to the car maker's dealer partners. Leveraging HSBC India's expertise will provide easy access to working capital for the company's dealer network, JSW MG Motor India said. (ET)

Cairn becomes India's 1st oil & gas co to join UNEP's OGMP 2.0 Cairn Oil & Gas, part of Vedanta Group, has signed a memorandum of understanding with United Nations Environment Programme's flagship methane reporting and mitigation initiative OGMP 2.0, making it the first oil and gas producer in India to commit to effective reduction of methane emissions. OGMP 2.0 established a comprehensive framework that includes best practices for emissions management and a robust reporting system. (ET)

Economy

Factory activity rebounds in Oct after hitting 8-month low in September

India's manufacturing activity rebounded in October, marking a positive beginning for the third quarter of the current financial year, driven by new orders, international sales and production, according to a private survey released on Monday. The HSBC India Manufacturing PMI, compiled by S&P Global, rose to 57.5 in October from an eight-month low of 56.5 in September. It was 55.5 in October 2023. (ET)

International

FIS reports strong Q3 growth, raises 2024 outlook

In the third quarter of 2024, Fidelity National Information Services Inc. (FIS) delivered a robust financial performance, announcing a 4% increase in adjusted revenue and a significant rise in adjusted earnings per share (EPS) by 13% year-over-year to \$1.40. The company also reported an adjusted EBITDA margin of 41.3%. FIS also demonstrated shareholder commitment by returning \$700 mn through buybacks and dividends and reaffirmed its \$4 bn share repurchase plan. (Inv)

BAJAJ-AUTO

ADANIPORTS

BPCL



05th November, 2024

Top 5 Nifty Gainers	4-NOV	1-NOV	var(%)
M&M	2884	2818	2.4%
TECHM	1638	1604	2.2%
CIPLA	1585	1560	1.6%
SBIN	830	821	1.1%
DRREDDY	1268	1260	0.7%
Top 5 Nifty Losers	4-Nov	1-Nov	Var(%)
HEROMOTOCO	4806	5021	-4.3%
GRASIM	2591	2699	-4.0%

9526

1349

303

9876

1394

313

-3.5%

-3.2%

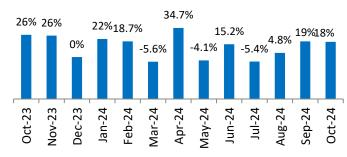
-3.1%

BSE Index Watch	Last	1 day	1 wk	1 mth	1 yr
SENSEX	78782	-1.2%	-1.5%	-3.6%	22.4%
MIDCAP	45680	-1.3%	-0.2%	-4.6%	43.9%
SMLCAP	54705	-1.6%	3.4%	-2.2%	45.5%
AUTO	53634	-1.0%	-1.7%	-8.4%	47.1%
BANKEX	58303	-1.0%	-0.1%	-0.2%	19.1%
Capital Goods	68524	-1.5%	3.2%	-2.5%	48.2%
FMCG	21504	-1.3%	-0.3%	-6.6%	14.7%
Health Care	43854	-0.6%	1.0%	0.7%	58.0%
IT	40467	-0.1%	-3.6%	-4.5%	29.2%
METAL	30966	-1.7%	-0.9%	-9.7%	38.5%
Oil & Gas	27005	-2.5%	-2.1%	-11.5%	44.3%
Power	7734	-2.1%	-0.4%	-7.4%	73.1%
Realty	7643	-3.0%	-1.0%	-5.1%	49.7%

NSE USD Futures	4-Nov	1-Nov	Var (%)
Oct Expiry (Rs./\$)	84.19	84.19	0.0%
Nov Expiry (Rs./\$)	84.12	84.12	0.0%
Total Turnover (Rs. Crore)	2317	29	7809%

,	
Sectors	TTM PE
Auto	31.11
Auto Ancillary	52.08
Banking	14.37
Engineering	45.6
Cement	79.31
Diamonds & Jewellery	56.97
Housing Finance	26.1
Infrastructure & Const	32.65
Metals-Aluminium	38.14
Metal – Steel	20.15
Oil Expl.	18.24
Pharma	10.69
Power – Gen. Supp.	45.88
Information Tech.	28.67
Sugar	22.6
Telecom Serv. Prov.	70.51
Tyres	26.67

Hero Moto: Monthly Sales Volume Growth (YoY) (Source: Company data)



10 year G-Sec Yield	Current	Previous	Change	
US	4.30%	4.28%	1 bps	
Japan	0.95%	0.95%	(0) bps	
India	6.83%	6.85%	(2) bps	
UK	4.46%	4.45%	1 bps	
Libor 3 Mths	4.85%	4.85%	(0) bps	

Indian Eco Data	Current	Previous	Var(%)
Forex Reserve (US\$ in bn)	654	652	0.3%
Inflation - WPI	1.84%	1.31%	53 bps
Inflation - CPI	5.49%	3.65%	184 bps

India GDP	Q1FY25	Q4FY24	Var(%)
Growth	6.70%	7.76%	(106)bps

Monetary Policy	Current	Previous	Change
Repo Rate	6.50%	6.50%	0 bps
Reverse Repo Rate	3.35%	3.35%	0 bps
CRR	4.50%	4.50%	0 bps
O/S Banking System Liquidity (Rs bn)	1078	819	259.1

IIP Growth %	Aug-24	Aug-23	Apr-Feb
IIP	-0.1	10.9	4.3
Capital Goods	0.7	13.1	3.6
Mining	1.0	10.0	4.1
Manufacturing	-3.7	15.3	6.6
Electricity	-4.3	12.3	5.1



	ADR Price Movement								
Company	Price	Volume	Previous	Volume	Variance	No. of Share	ADR Price	BSE	Variance
	(US\$)		Day Price		(%)	Per ADR	(Rs.)	Price	(%)
Infosys Tech	20.72	11937305	20.76	9285521	-0.19%	1	1742.86	1763.65	-1.2%
Wipro	6.43	872580	6.50	1651007	-1.08%	1	540.86	540.80	0.0%
Dr.Reddy's	73.99	139314	74.27	96746	-0.38%	1	6223.67	1268.30	390.7%
ICICI Bank	30.19	6186565	30.38	4930738	-0.63%	2	1269.72	1277.20	-0.6%
HDFC Bank	62.51	1565761	63.20	1261135	-1.09%	3	1752.68	1714.10	2.3%

GDR's (US\$)						
	Prices	Prev. Close	Change	Var %		
L&T	42.60	42.90	(0.3)	-0.7%		
RIL	61.30	63.00	(1.7)	-2.7%		
SBI	98.20	97.40	0.8	0.8%		

US Economy Data	Current	Previous
Inflation (%)(YoY)	2.40%	2.50%
Unemployment (%)	4.10%	4.10%

Interest Rate (%)	Current	Previous
Fed Rate	4.75%	5.00%

US GDP	Q2CY24	Q1CY24
Growth (QoQ Annualized)	2.80%	3.00%
China Francisco Data	Comment	
China Economy Data	Current	Previous
GDP	4.60%	4.70%

Economic Calendar	Date
Indian GDP Data	29 Nov
Indian Inflation Data CPI	12 Nov
Indian Inflation Data WPI	14 Nov
Indian Monetary Policy	06 Dec
India's Industrial Production (IIP)	12 Nov
US Inflation Data	13 Nov
US GDP	27 Nov
US Unemployment Data	06 Dec
US Fed Rate	08 Nov
China GDP	15 Jan
China Inflation Data	09 Nov

	Event Up	date
Name	Date	Purpose
Care Ratings Ltd.	05/11/24	Rs.7.00 per share(70%)Interim Dividend
Coal India Ltd.	05/11/24	Rs.15.75 per share(157.5%)First Interim Dividend
Dr. Lal Pathlabs Ltd.	05/11/24	Rs.6.00 per share(60%)Second Interim Dividend
Premier Polyfilm Ltd.	05/11/24	Stock Split from Rs.5/- to Re.1/-
Sasken Technologies Ltd.	05/11/24	Rs.12.00 per share(120%)Interim Dividend
Systematix Corporate Services Ltd.	05/11/24	Stock Split from Rs.10/- to Re.1/-
ADF Foods Ltd.	06/11/24	Interim Dividend
Ajanta Pharma Ltd.	06/11/24	Interim Dividend
Alldigi Tech Ltd.	06/11/24	Rs.30.00 per share(300%)Interim Dividend
Cyient Ltd.	06/11/24	Rs.12.00 per share(240%)Interim Dividend
Hindustan Unilever Ltd.	06/11/24	Rs.10.00 per share(1000%)Special Dividend
Laurus Labs Ltd.	06/11/24	Rs.0.4000 per share(20%)Interim Dividend
LT Foods Ltd.	06/11/24	Rs.0.5000 per share(50%)Third Interim Dividend
Nippon Life India Asset Management Ltd.	06/11/24	Rs.8.0000 per share(80%)Interim Dividend
Railtel Corporation Of India Ltd.	06/11/24	Interim Dividend
Siyaram Silk Mills Ltd.	06/11/24	Interim Dividend
Glaxosmithkline Pharmaceuticals Ltd.	07/11/24	Interim Dividend
Hazoor Multi Projects Ltd.	07/11/24	Stock Split from Rs.10/- to Re.1/-
Navin Fluorine International Ltd.	07/11/24	Rs.5.0000 per share(250%)Interim Dividend
Nuvama Wealth Management Ltd.	07/11/24	Rs.63.0000 per share(630%)Interim Dividend
Share India Securities Ltd.	07/11/24	Second Interim Dividend
Shriram Finance Ltd.	07/11/24	Rs.22.0000 per share(220%)Interim Dividend
Symphony Ltd.	07/11/24	Second Interim Dividend
Computer Age Management Services Ltd.	08/11/24	Interim Dividend
Dabur India Ltd.	08/11/24	Interim Dividend
Dr Agarwals Eye Hospital Ltd.	08/11/24	Interim Dividend
IRB Infrastructure Developers Ltd.	08/11/24	Second Interim Dividend
TCI Express Ltd.	08/11/24	Interim Dividend
Zee Entertainment Enterprises Ltd.	08/11/24	Rs.1.0000 per share(100%)Final Dividend



Bulk Deal As On 04/11/24

Bulk Deal As On 04/11/24 BSE					
Security Code	Security Name	Client Name	Deal	Quantity	Price
532403	4THGEN	RUCHIRA GOYAL	В	30400	6.24
532403	4THGEN	T SRI VENKATARAMANA	S	43637	6.24
513149	ACROW	SHAH DIPAK KANAYALAL	В	7054	750.71
538351	AFEL	ATUL SINGH	В	97020	19.37
538351	AFEL	KAUSHAL HITESHBHAI PARIKH	S	163244	19.38
544183	ASSOCIATED	VEDANSH MEHTA	S	7000	229.76
543439	BRANDBUCKT	MULTIPLIER SHARE & STOCK ADVISORS PRIVATE LIMITED	В	234000	17.62
543439	BRANDBUCKT	RISHABH SHASHIKANT NIRBHAVNE	S	224000	17.68
530609	CARNATIN	GREEN PEAKS ENTERPRISES LLP	S	30990	14.05
530609	CARNATIN	KANTA DEVI SAMDARIA	В	30000	14.05
530609	CARNATIN	RUCHIRA GOYAL	S	30000	14.05
530609	CARNATIN	SAROJ GUPTA	В	65000	14.05
530609	CARNATIN	VEDANT RATHI	S	35000	14.05
539091	CITL	RAKESH SEVANTILAL SURANI	S	48771	95.28
539596	DELTA	AADITYA ANISH DAMANI	В	48515	20.31
544122	ENTERO	AL MEHWAR COMMERCIAL INVESTMENTS L.L.C.	В	249847	1399.8
544122	ENTERO	CLSA GLOBAL MARKETS PTE LTD - ODI	S	249847	1399.8
521137	EUREKAI	ARUN GUPTA	В	46000	7.75
521137	EUREKAI	DIVYA KANDA	В	67402	7.56
521137	EUREKAI	KENUL HEMANTKUMAR SHAH	S	58722	7.75
539032	FRASER	DIVYESH KISHOR SHAH HUF	S	50000	7.73
539032	FRASER	JITENDR KUMAR VENOD KUMAR SHEOHARY	S	61250	6.66
539032					7.38
	FRASER	RAJENDER KUMAR BABANI	S	200000	
539032	FRASER	SANATKUMARMEHER	В	75000	7.38
539032	FRASER	VISHALAGARWAL	В	41100	7.37
540936	GGL	GAUTAM PRAVINCHANDRA SHETH	S	853468	5.86
540936	GGL	RAVI MANDAVA	S	300000	5.78
540936	GGL	SHUBHAM KUMAR	S	283542	5.83
540936	GGL	SHUBHAM KUMAR	В	245258	5.82
540936	GGL	VIRALKUMAR PIYUSHKUMAR PATEL	S	127649	5.86
540936	GGL	VIRALKUMAR PIYUSHKUMAR PATEL	В	225000	5.79
542918	GIANLIFE	ARUN KUMAR GUPTA	В	70000	22.2
532015	GRAVITY	ROSMI PIUS THOMAS PIUS	S	51263	7.28
514386	GUJCOTEX	MULTIPLIER SHARE & STOCK ADVISORS PRIVATE LIMITED	S	173618	12.04
511441	GUJCRED	KRETTO SYSCON LIMITED	В	20699	59.22
526967	HEERAISP	ALPESHBHAI RASIKLAL SHAH	В	38400	7.04
526967	HEERAISP	VISHALAGARWAL	S	39499	7.04
539449	IGCIL	R S SANGANAL	В	12002	17.73
539449	IGCIL	VINAYKUMARTEKRIWAL	S	27000	17.6
539449	IGCIL	VIRENDRA KASHINATH SINGH	В	25000	16.81
540134	IISL	ARPNA DINESH LODHA	В	58866	9.1
540134	IISL	KRISHNA TRADE FINANCE	В	81632	9.09
540134	IISL	RASMI NILESH KARIYA	S	40000	9.14
540134	IISL	RITIKA RANI	S	35553	9.1
540134	IISL	RITIKA RANI	В	35553	9.09
540134	IISL	VINOD KUMAR ARORA	S	48001	9.09
540134	IISL	VINOD KUMAR ARORA	В	48001	9.09
531968	IITLPROJ	RAHUL ARUN BAGARIA	S	62600	50.69



05th November, 2024

531968	IITLPROJ	SYSTEMATIX FINCORP INDIA LIMITED	В	254904	50.69
531968	IITLPROJ	TANVI FINCAP PRIVATE LIMITED	S	196500	50.69
543951	INNOVATUS	AMRATANSHSHUKLA	S	30000	25.69
543830	LABELKRAFT	RESHMA GOUTHAMCHAND	S	18000	89.31
539762	MEAPL	KANTA DEVI SAMDARIA	S	249300	41.81
539762	MEAPL	MANOJ KUMAR KANDA	S	120000	39.43
539762	MEAPL	MITHUN SECURITIES PRIVATE LIMITED	В	353596	39.47
539762	MEAPL	MULTIPLIER SHARE & STOCK ADVISORS PRIVATE LIMITED	S	407678	42.97
539762	MEAPL	NIDHI JAIN	В	100000	42.43
539762	MEAPL	PARVEEN JAIN	В	90400	41.15
539762	MEAPL	SAROJ GUPTA	В	200000	43.32
539762	MEAPL	SAROJ GUPTA	В	300000	43.45
539762	MEAPL	VARSHA CHUGH	S	125000	39.43
512415	MERCTRD	MUKESH KUMAR MEENA	В	19373	58.09
512415	MERCTRD	PARVEEN JAIN	S	52500	58.09
540198	OSIAJEE	ANAND KUMAR YADAV	S	43	51.02
540198	OSIAJEE	ANAND KUMAR YADAV	В	91444	51.46
540198	OSIAJEE	MANISH KUMAR	S	49222	51.4
540198	OSIAJEE	NIVL ADVISORS PRIVATE LIMITED	S	42267	51.52
532350	PADMALAYAT	MULTIPLIER SHARE & STOCK ADVISORS PRIVATE LIMITED	S	145850	9.46
538452	QUASAR	VAKANDA SERVICES PRIVATE LIMITED	В	300000	2.6
541601	RAJNISH	SHUBHAM ASHOKBHAI PATEL	S	4243252	2.21
539673	RCL	VIVEK KANDA	В	100000	2.48
509845	RJSHAH	ANILKUMAR BHAGWANJI LALCHETA	S	2750	590.6
544257	SAFE	MAXION FINANCIAL SERVICES PRIVATE LIMITED	В	30000	123.98
544257	SAFE	PADMANABH A SHAH HUF	В	33000	125.71
544257	SAFE	SITNEM TRADING AND INVESTMENT PVT LTD	S	57000	125.74
512097	SAICOM	ANKIT MEENA	S	1350000	0.4
512097	SAICOM	KAMLESH NAVINCHANDRA SHAH	S	1450000	0.4
512097	SAICOM	KAMLESH NAVINCHANDRA SHAH	В	1563405	0.4
540259	SHANGAR	UMA SHANKAR EXIM PRIVATE LIMITED	S	78720	7.81
540259	SHANGAR	UMA SHANKAR EXIM PRIVATE LIMITED	В	78720	7.8
543341	SHARPLINE	RUPAKUMARI DEVILAL JAIN	В	100000	8.53
543963	SHELTER	SURINEEDI PADMASRI	S	60000	57.65
543970	SHOORA	RAVI KUMAR GUPTA	В	9000	90.27
531962	SHREMETAL	AAYUSH SHIVKUMAR AGARWAL	S	44999	54.08
540132	SIIL	GREEN PEAKS ENTERPRISES LLP	В	50000	33.1
500389	SILVERLINE	DEVI TRADERS LLP	В	618199	18.22
539217	SRESTHA	NEXUS NIWAS PRIVATE LIMITED	S	19554722	0.68
503663	TILAK	ISHAAN TRADEFIN LLP	S	2300000	2.68
521005	TITANIN	PVV AGRO PRIVATE LIMITED	S	3	43
521005	TITANIN	PVV AGRO PRIVATE LIMITED	В	325728	42.76
542765	TRANSPACT	VISHAL MAHESH WAGHELA	S	2500	204
542765	TRANSPACT	VISHAL MAHESH WAGHELA	S	2500	204
542765	TRANSPACT	YELLOWSTONE VENTURES LLP	В	4000	204
543436	WITS	HETAL SHASHANK DOSHI	S	11200	219.35
543436	WITS	VIKAS GUPTA	В	11200	219.35



NSE NSE						
Security Code	Security Name	Client Name	Deal	Quantity	Price	
AFCONS	Afcons Infrastructure Ltd	GOLDMAN SACHS FUNDS - GOLDMAN SACHS INDIA EQUITY	BUY	2529066	443.65	
		PORTFOLIO				
AFCONS	Afcons Infrastructure Ltd	JUPITER INDIA FUND	BUY	2523168	446.7	
AFCONS	Afcons Infrastructure Ltd	NOMURA FUNDS IRELAND PLC NOMURA FUNDS IRELAND INDIA	BUY	1844133	453.4	
		EQUITY FUND				
AFCONS	Afcons Infrastructure Ltd	NOMURA INDIA INVESTMENT FUND MOTHER FUND	BUY	3100000	453.4	
AKSHAR	Akshar Spintex Limited	ANKITA VISHAL SHAH	SELL	4500000	0.8	
BAHETI	Baheti Recycling Ind Ltd	SHANKERLAL BANSILAL SHAH	BUY	55125	465.13	
DANISH	Danish Power Limited	MANSI SHARE AND STOCK ADVISORS PVT LTD	SELL	99300	727.35	
JYOTISTRUC	Jy oti Structures Ltd	AION JYOTI LLC	SELL	5512500	40.01	
KSHITIJPOL	Kshitij Polyline Limited	PRABHU LAL MEENA	SELL	1500217	6.18	
LAKSHYA	Lakshy a Pow ertech Limited	MANSI SHARE AND STOCK ADVISORS PVT LTD	SELL	52000	300.66	
MACOBSTECH	Macobs Technologies Ltd	VASANT BALIRAMPANT BELORKAR	BUY	96000	125.67	
MHHL	Mohini Health&Hy giene Ltd	ANANTHARAMAKRISHNA P	SELL	99000	50.05	
OLIL	Oneclick Logistics Ind L	HARDIK P SHAH (HUF)	BUY	30000	100.38	
PRITI	Priti International Ltd	ZAKI ABBAS NASSER	BUY	125000	148.47	
SABAR	Sabar Flex India Limited	THE TRUSTEE FOR BLACK SWAN SUPER FUND	SELL	95000	17.25	
TRENT	Trent Ltd.	DODONA HOLDINGS LIMITED	SELL	1200920	6985	
TRENT	Trent Ltd.	SIDDHARTHA YOG	BUY	1200920	6985	
UMAEXPORTS	Uma Exports Limited	NAVRATRI SHARE TRADING PRIVATE LIMITED .	SELL	320539	112.43	
UTSSAV	Utssav CZ Gold Jewels Ltd	ASHIKA GLOBAL SECURITIES PRIVATE LIMITED	SELL	136800	191.43	
VINCOFE	Vintage Coffee N Bv rgs L	NAVRATRI SHARE TRADING PRIVATE LIMITED .	BUY	630000	130.16	



Disclosure:

Research Reports that are published by Nirmal Bang Securities Private Limited (hereinafter referred to as "NBSPL") are for private circulation only. NBSPL is a registered Research Analyst under SEBI (Research Analyst) Regulations, 2014 having Registration no. INH000001766. NBSPL is also a registered Stock Broker with National Stock Exchange of India Limited, BSE Limited, Metropolitan Stock Exchange of India Limited, Multi Commodity Exchange of India Limited and , National Commodity and Derivative Exchange Limited in Capital Market , Equity and Commodities derivatives segments and Currency Derivatives Segment .

NBSPL has other business divisions with independent research teams separated by Chinese walls, and therefore may, at times, have different or contrary views on stocks and markets.

NBSPL or its associates have not been debarred / suspended by SEBI or any other regulatory authority for accessing / dealing in securities Market since last 20 years. NBSPL, its associates or analyst or his relatives do not hold any financial interest (Except Investment) in the subject company. NBSPL or its associates or Analyst do not have any conflict or material conflict of interest at the time of publication of the research report with the subject company. NBSPL or its associates or Analyst or his relatives may or may not hold beneficial ownership of 1% or more in the subject company at the end of the month immediately preceding the date of publication of this research report.

NBSPL or its associates / analyst has not received any compensation / managed or co-managed public offering of securities of the company covered by Analyst during the past twelve months. NBSPL or its associates have not received any compensation or other benefits from the company covered by Analyst or third party in connection with the research report. Analyst has not served as an officer, director or employee of Subject Company. NBSPL / analyst has not been engaged in market making activity of the subject company.

Analyst Certification: The research analysts and authors of these reports, hereby certify that the views expressed in this research report accurately reflects my/our personal views about the subject securities, issuers, products, sectors or industries. It is also certified that no part of the compensation of the analyst(s) was, is, or will be directly or indirectly related to the inclusion of specific recommendations or views in this research. The analyst(s) principally responsible for the preparation of this research report and has taken reasonable care to achieve and maintain independence and objectivity in making any recommendations.



Disclaimer:

The Research Report is for the personal information of the authorized recipient and does not construe to be any investment, legal or taxation advice. NBSPL is not soliciting any action based upon it. Nothing in the research report shall be construed as a solicitation to buy or sell any security or product, or to engage in or refrain from engaging in any such transaction. In preparing the research report, we did not take into account the investment objectives, financial situation and particular needs of the reader.

The research report has been prepared for the general use of the clients of NBSPL and must not be copied, either in whole or in part, or distributed or redistributed to any other person in any form. If you are not the intended recipient you must not use or disclose the information in the research report in any way. Though disseminated to all the customers simultaneously, not all customers may receive the research report at the same time. NBSPL will not treat recipients as customers by virtue of their receiving the research report. The research report is not directed or intended for distribution to or use by any person or entity resident in a state, country or any jurisdiction, where such distribution, publication, availability or use would be contrary to law, regulation or which would subject NBSPL & its group companies to registration or licensing requirements within such jurisdictions.

The report is based on the information obtained from sources believed to be reliable, but we do not make any representation or warranty that it is accurate, complete or up-to-date and it should not be relied upon as such. We accept no obligation to correct or update the information or opinions in it. NBSPL or any of its affiliates or employees shall not be in any way responsible for any loss or damage that may arise to any person from any inadvertent error in the information contained in the research report. NBSPL or any of its affiliates or employees do not provide, at any time, any express or implied warranty of any kind, regarding any matter pertaining to this report, including without limitation the implied warranties of merchantability, fitness for a particular purpose, and non-infringement. The recipients of the research report should rely on their own investigations.

This information is subject to change without any prior notice. NBSPL reserves its absolute discretion and right to make or refrain from making modifications and alterations to this statement from time to time. Nevertheless, NBSPL is committed to providing independent and transparent recommendations to its clients, and would be happy to provide information in response to specific client queries.

Before making an investment decision on the basis of research report, the reader needs to consider, with or without the assistance of an adviser, whether the advice is appropriate in light of their particular investment needs, objectives and financial circumstances. There are risks involved in securities trading. The price of securities can and does fluctuate, and an individual security may even become valueless. International investors are reminded of the additional risks inherent in international investments, such as currency fluctuations and international stock market or economic conditions, which may adversely affect the value of the investment. Opinions expressed are subject to change without any notice. Neither the company nor the director or the employees of NBSPL accept any liability whatsoever for any direct, indirect, consequential or other loss arising from any use of the research report and/or further communication in relation to the research report. Here it may be noted that neither NBSPL, nor its directors, employees, agents or representatives shall be liable for any damages whether direct or indirect, incidental, special or consequential including lost revenue or lost profit that may arise from or in connection with the use of the information contained in the research report.

Copyright of this document vests exclusively with NBSPL.

Our reports are also available on our website

Registration granted by SEBI and certification from NISM in no way guarantee performance of NBSPL or provide any assurance of returns to investors.

Nirmal Bang Research (Division of Nirmal Bang Securities Pvt. Ltd.)

B-2, 301/302, Marathon Innova, Opp.Peninsula Corporate Park Off. Ganpatrao Kadam Marg Lower Parel(W), Mumbai-400013

Board No.: 91 22 6723 8000/8001 Fax.: 022 6723 8010